

December 8, 2022

TO: Legal Counsel

News Media

Salinas Californian

El Sol

Monterey County Herald Monterey County Weekly

**KION-TV** 

KSBW-TV/ABC Central Coast

KSMS/Entravision-TV

The next regular meeting of the **QUALITY AND EFFICIENT PRACTICES COMMITTEE**COMMITTEE OF THE WHOLE of the Salinas Valley Memorial Healthcare System will be held MONDAY, DECEMBER 12, 2022, AT 8:30 A.M., IN THE DOWNING RESOURCE CENTER, CEO CONFERENCE ROOM, ROOM 117, at SALINAS VALLEY MEMORIAL HOSPITAL, 450 E. ROMIE LANE, SALINAS, CALIFORNIA, or VIA TELECONFERENCE (Visit symh.com/virtualboardmeeting for Access Information).

Pursuant to SVMHS Board Resolution No. 2022-17, Assembly Bill 361, and guidance from the Monterey County Health Department in response to concerns regarding COVID-19, Board Members of Salinas Valley Memorial Healthcare System, a local health care district, are permitted to participate in this duly noticed public meeting via teleconference and certain requirements of The Brown Act are suspended.

Pete Delgado

President/Chief Executive Officer

Committee Members: Juan Cabrera, Chair; Joel Hernandez Laguna, Vice Chair; Pete Delgado, President/CEO; Allen Radner, MD, CMO; Clement Miller, COO; Lisa Paulo, CNO; Rakesh Singh, MD, Medical Staff Member; Michele Averill, Community Member

### QUALITY AND EFFICIENT PRACTICES COMMITTEE DECEMBER 2022 - COMMITTEE OF THE WHOLE SALINAS VALLEY MEMORIAL HEALTHCARE SYSTEM

### MONDAY, DECEMBER 12, 2022, 8:30 A.M. DOWNING RESOURCE CENTER, CEO CONFERENCE ROOM 117

Salinas Valley Memorial Hospital 450 E. Romie Lane, Salinas, California or via Teleconference

(Visit symh.com/virtualboardmeeting for Access Information)

Pursuant to SVMHS Board Resolution No. 2022-17, Assembly Bill 361, and guidance from the Monterey County Health Department in response to concerns regarding COVID-19, Board Members of Salinas Valley Memorial Healthcare System, a local health care district, are permitted to participate in this duly noticed public meeting via teleconference and certain requirements of The Brown Act are suspended.

### **AGENDA**

- 1. Call to Order / Roll Call
- 2. Approve the Minutes of the Quality and Efficient Practices Committee Meeting of November 14, 2022. (DELGADO)
  - Motion/Second
  - Action by Committee/Roll Call Vote
- 3. Patient Care Services Update (PAULO)
- 4. Financial and Statistical Review (LOPEZ)
- 5. Public Input

This opportunity is provided for members of the public to make a brief statement, not to exceed three (3) minutes, on issues or concerns within the jurisdiction of this District Board which are not otherwise covered under an item on this agenda.

- 6. Closed Session
- 7. Reconvene Open Session/Report on Closed Session
- 8. Adjournment

The next Quality and Efficient Practices Committee Meeting is scheduled for **Monday**, **January** 23, 2023 at 8:30 a.m.

This Committee meeting may be attended by Board Members who do not sit on this Committee. In the event that a quorum of the entire Board is present, this Committee shall act as a Committee of the Whole. In either case, any item acted upon by the Committee or the Committee of the Whole will require consideration and action by the full Board of Directors as a prerequisite to its legal enactment.

The Committee packet is available at the Committee Meeting, at <a href="www.svmh.com">www.svmh.com</a>, and in the Human Resources Department of the District. All items appearing on the agenda are subject to action by the Committee.

Requests for a disability related modification or accommodation, including auxiliary aids or services, in order to attend or participate in a meeting should be made to the Board Clerk during regular business hours at 831-755-0741. Notification received 48 hours before the meeting will enable the District to make reasonable accommodations.

### QUALITY & EFFICIENT PRACTICES COMMITTEE COMMITTEE OF THE WHOLE

### AGENDA FOR CLOSED SESSION

Pursuant to California Government Code Section 54954.2 and 54954.5, the board agenda may describe closed session agenda items as provided below. No legislative body or elected official shall be in violation of Section 54954.2 or 54956 if the closed session items are described in substantial compliance with Section 54954.5 of the Government Code.

### **CLOSED SESSION AGENDA ITEMS**

#### **HEARINGS/REPORTS**

(Government Code §37624.3 & Health and Safety Code §§1461, 32155)

**Subject matter**: (Specify whether testimony/deliberation will concern staff privileges, report of medical audit committee, hospital internal audit report, or report of quality assurance committee): \_\_\_\_\_

1. Report of the Medical Staff Quality and Safety Committee

#### ADJOURN TO OPEN SESSION



### SALINAS VALLEY MEMORIAL HEALTHCARE SYSTEM QUALITY AND EFFICIENT PRACTICES COMMITTEE MEETING COMMITTEE OF THE WHOLE MEETING MINUTES NOVEMBER 14, 2022

SVMHS Board Resolution No. 2022-16, Assembly Bill 361, and guidance from the Monterey County Health Department in response to concerns regarding COVID-19, Board Members of Salinas Valley Memorial Healthcare System, a local health care district, are permitted to participate in this duly noticed public meeting via teleconference and certain requirements of The Brown Act are suspended.

The Quality and Efficient Practices Committee convened at 8:36 a.m. in the Downing Resources, CEO Conference Room 117.

Committee Members Present:

Clement Miller, Lisa Paulo, and Rakesh Singh, MD; Via Teleconference: Michele Averill, Chair Juan Cabrera and Vice Chair Joel Hernandez Laguna

Committee Members Absent:

Pete Delgado

Other Board Members Present Constituting Committee Of The Whole: Victor Rey

*Victor Rev joined the meeting at 8:40 a.m.* 

Juan Cabrera joined the meeting at 9:10 a.m.

A quorum was present and Vice Chair Hernandez Laguna called the meeting to order at 8:36 a.m.

### APPROVAL OF MINUTES FROM THE QUALITY AND EFFICIENT PRACTICES COMMITTEE MEETING OF OCTOBER 24, 2022

Approve the minutes of the Quality and Efficient Practices Committee for the October 24, 2022 meeting, as presented. The information was included in the Committee packet.

No public input received:

#### **MOTION:**

Upon motion by Committee member Miller, second by Committee member Paulo, the Quality and Efficient Practices Committee minutes of October 24, 2022 were approved.

Ayes: Committee members: Averill, Miller, Paulo, Singh, MD, and Vice Chair Hernandez Laguna; Noes: None; Abstentions: None; Absent: Committee members: Cabrera and Delgado; Motion Carried.

#### PATIENT CARE SERVICES UPDATE

Critical Care Practice Council Heather Barigian, RN, Chair and Co-Chair Laurie Freed provided the report.

Areas of Critical Care include ICU, 1Main, 4Tower, Heart Center, 5 Tower, OCU and Patient Care Resources. The unit practice council (UPC) is unique because it represents five very different units. The UPC has brought staff together, provided understanding of each unit's strengths, and nurtured respect and recognizing others' strengths and expertise.

A report was received on current projects. Unit Magnet® data displays are posted in each unit to identify areas of excellence and opportunity. 4Tower and 1Main have initiated a gratitude tree for staff to highlights moments of appreciation throughout their shift; the goal is to initiate a gratitude tree in all units of the CCPC. The discharge medication "re-vamp" includes plain language for patients to understand education and reason for medication. The commit to sit develops rapport with patients enhances communication which leads to patient satisfaction. "Co-worker Kudos" is a process used to recognize coworkers. Unit Practice Council supports patients and families first; pursue excellence and exceptional performance with passion, take personal responsibility for professional conduct in delivering results, and respect patients, each other, the community, and the environment by demonstrating integrity, honesty, and fiscal responsibility in everything they do.

Vice Chair Hernandez Laguna commended staff for a job well done.

#### FINANCIAL AND STATISTICAL REVIEW

Augustine Lopez, Chief Financial Officer, provided a financial and statistical performance review for the month ending October 2022. This information was included in the Committee packet.

Mr. Lopez mentioned that this was a challenging month. SVMHS was impacted by payor mix which was unfavorable to the budget.

Key highlights of the financial summary for October 2022 were: (1) Income from operations was \$0.7M with an operating margin of 1.1%, (2) Net income was -\$0.8M with a net income margin of -1.4%; (3) Inpatient gross revenues 9%, favorable to the budget but total net patient revenues were \$2.2M/4% above budget; (4) Emergency Department gross revenues were 9% favorable to the budget; (5) Outpatient gross revenues were 10% favorable to the budget in Infusion Therapy, Radiology, Surgery and Cardiology; (6) Payor mix was unfavorable to the budget; (7) Total normalized net patient revenues were \$51.0M, which was favorable to the budget by \$1.6M or 4.8%; (8) Inpatient surgeries were above budget and higher than expected outpatient business; (9) Average daily census was 132, 15% above budget and total admissions were above budget by 20%; (10) Total acute average length of stay (ALOS) Medicare traditional ALOS CMI adjusted was 9% unfavorable at 2.57 days with a Case Mix Index if 1.7; (11) Operating revenues were above expenses; (13) Days cash on hand was 333; days of net accounts receivable is 49.

Outpatient Surgeries were 6% (14 cases) above budget at 256; COVID cases decreased to 13 cases, a decrease of 73% over prior month; Out Patient Observation cases were below budget by 37% at 101.

#### **PUBLIC INPUT**

No public comment received.

#### **CLOSED SESSION**

Vice Chair Hernandez Laguna announced that the item to be discuss in Closed Session is *Hearings/Reports – Report of the Medical Staff Quality and Safety Committee*. The meeting recessed into Closed Session under the Closed Session protocol at 9:02 a.m.

#### RECONVENE OPEN SESSION/REPORT ON CLOSED SESSION

The Committee reconvened Open Session at 9:11 a.m., Vice Chair Hernandez Laguna reported that in Closed Session, the Committee discussed *Hearings/Reports – Report of the Medical Staff Quality and Safety Committee*.

No action taken in the Closed Session.

#### **ADJOURNMENT**

There being no other business, the meeting adjourned at 9:12 a.m. The next Quality and Efficient Practices Committee Meeting is scheduled for **Monday**, **December 12**, **2022 at 8:30 a.m.** 

ATTEST:
Juan Hernandez Laguna, Vice Chair Quality and Efficient Practices Committee

/es



### **Board Paper: Quality & Efficient Practices Committee**

Agenda: Patient Care Services Update

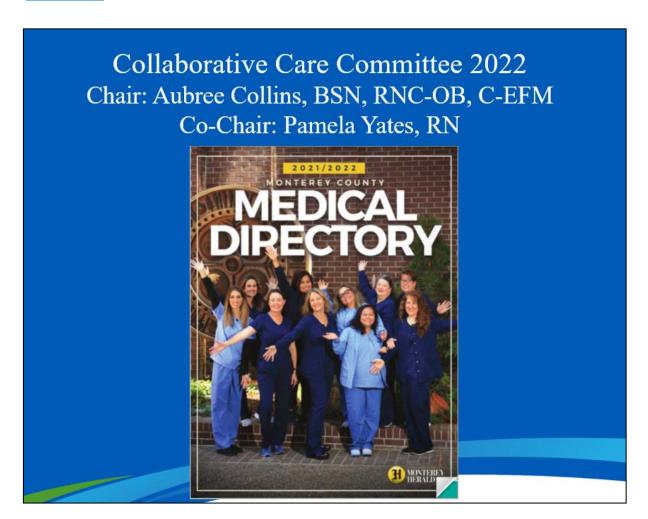
Executive Lisa Paulo, MSN/MPA, RN, Chief Nursing Officer

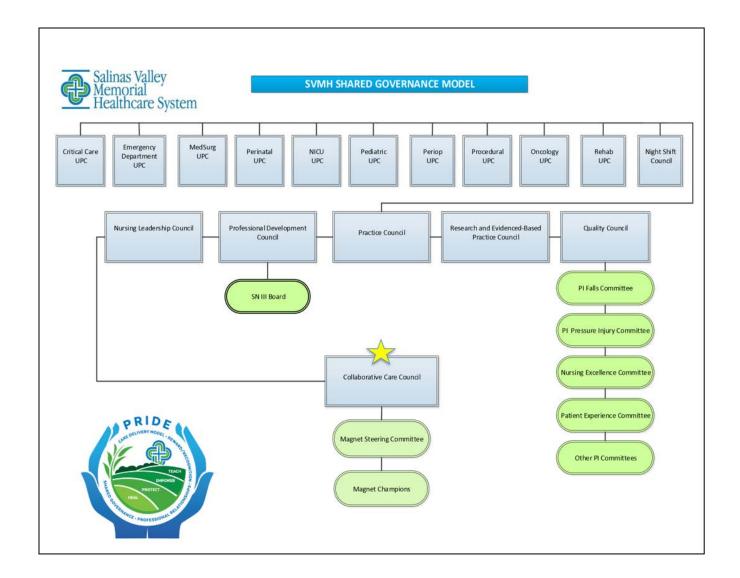
Date: December 12, 2022

### **Pillar/Goal Alignment:**

Service People Quality Finance Growth Community

### **QUALITY**:





### **2022 Shared Governance Accomplishments:**

- 1. Formed the "Tim Porter O'Grady Workgroup" to increase nursing professionalism, accountability, and cultivate growth.
- 2. Compiled a report of the Shared Governance Accomplishments entitled "Shared Governance Annual Summary, 2021"
- 3. Collaborative Care members offered two formal leadership trainings for new members.

### Tim Porter O'Grady Workgroup

- 1. Who is Tim? World recognized expert in Shared Governance.
- 1. What did he recommend for us?
  - a. Clearly define your professional roles and accountabilities.
  - b. Increase nursing professionalism and ownership of practice.
  - c. Focus Leadership on providing the resources needed for patient care.
- 2. How are we doing it?
  - a. We formed a workgroup that met 8 times this year.
  - b. Wrote accountabilities statements for Clinical Nurses, Nurse Leaders and the CNO.
- 3. Coming Spring 2023!
  - a. Launch our Research Project by surveying nurses to assess the current enculturation of Professional Governance.
  - b. Introduction of the new accountability statements and role clarification.
  - c. Reassessment in 2024 to measure the growth of Shared Governance.



**Quality & Efficient Practices Committee** Patient Care Services Update December 12, 2022 Page 4

### **Shared Governance Annual Report:**

### Highlights:

- Thirteen Committee Chairs described their accomplishments in 2021
- Enthusiasm for Shared Governance
- Enculturation of Professional Nursing
- Goal Setting and Accomplishment
- Leadership Development

### **Shared Governance Leader Orientation**







Course Code: SGLO 8.0

Clock in code: 85



#### Speakers:

- Abigail Acosta BSN, RN, CPAN, CAPA
- Aubree A. Collins, BSN, RNC-OB
- Rebecca A. Rodriguez, BSN, RN, CEN
- Kirsten Wisner, PhD, RNC-OB, CNS, C-EFM

Target Audience: Shared Governance council leaders and members, nursing leaders, or anyone interested in learning more about Shared Governance at SVMH

Date:	Time:	Location:
March 10, 2022	0830-1630	Education Center
Sept. 15, 2022	0830-1630	Education Center

Quality & Efficient Practices Committee Patient Care Services Update December 12, 2022 Page 5



**Looking forward to 2023!** 

### SALINAS VALLEY MEMORIAL HOSPITAL SCHEDULES OF NET PATIENT REVENUE November 30, 2022

		Month of No	vember,	Five months ended November 30,		
		current year	prior year	current year	prior year	
Patient days:						
By payer:						
Medicare		2,053	1,682	9,723	7,992	
Medi-Cal		1,082	1,026	5,557	4,920	
Commercial insurance		895	801	3,926	3,671	
Other patient	_	98	135	505	550	
Total patient days	=	4,128	3,644	19,711	17,133	
Gross revenue:						
Medicare	\$	98,555,971 \$	89,266,471 \$	, , ,	444,987,881	
Medi-Cal		69,880,176	53,975,563	329,928,527	280,224,223	
Commercial insurance		55,150,166	48,816,334	263,670,875	243,762,670	
Other patient	-	7,985,184	9,735,644	40,985,119	40,944,557	
Gross revenue	-	231,571,497	201,794,012	1,130,499,162	1,009,919,330	
Deductions from revenue:						
Administrative adjustment		542,573	365,762	1,242,728	1,527,692	
Charity care		452,357	857,807	3,594,966	5,234,927	
Contractual adjustments:		.02,001	33.,33.	0,001,000	0,201,021	
Medicare outpatient		26,264,780	27,301,095	146,550,732	139,564,145	
Medicare inpatient		43,877,421	40,105,808	217,227,444	190,007,963	
Medi-Cal traditional outpatient		3,115,903	2,970,132	16,093,264	13,166,418	
Medi-Cal traditional inpatient		5,381,718	4,370,077	23,378,779	28,868,195	
Medi-Cal traditional impatient  Medi-Cal managed care outpatient		29,240,501	21,856,728	133,055,180	111,326,675	
Medi-Cal managed care outpatient  Medi-Cal managed care inpatient		23,111,034	19,534,667	120,289,867	99,250,087	
Commercial insurance outpatient		18,950,929	16,386,971	89,700,417	82,623,778	
Commercial insurance inpatient						
•		20,600,241	16,954,680	97,335,812	81,231,775	
Uncollectible accounts expense		3,918,025	3,669,799	19,554,056	18,717,065	
Other payors	-	829,103	883,591	4,558,927	2,876,260	
Deductions from revenue	-	176,284,585	155,257,115	872,582,172	774,394,980	
Net patient revenue	\$	55,286,912 \$	46,536,897	257,916,990 \$	235,524,350	
Gross billed charges by patient type:						
Inpatient	\$	123,757,004 \$	107,252,158 \$	596,912,215 \$	529,016,040	
Outpatient		76,776,952	67,667,817	388,652,541	344,137,199	
Emergency room	-	31,037,540	26,874,037	144,934,405	136,766,091	
Total	\$_	231,571,496 \$	201,794,012	51,130,499,161_\$	1,009,919,330	
	-					

### SALINAS VALLEY MEMORIAL HOSPITAL STATEMENTS OF REVENUE AND EXPENSES November 30, 2022

		Month of November,		Five months ended No	vember 30,	
	_	current year	prior year	current year	prior year	
Operating revenue:						
Net patient revenue	\$	55,286,912 \$	46,536,897 \$	257,916,990 \$	235,524,350	
Other operating revenue	Ψ	974,157	839,739	3,806,587	4,795,603	
Total operating revenue	-	56,261,069	47,376,636	261,723,577	240,319,953	
	-				· · ·	
Operating expenses:						
Salaries and wages		16,922,532	14,716,435	87,092,024	77,028,437	
Compensated absences		3,041,626	2,577,696	14,240,826	13,614,648	
Employee benefits		7,433,562	5,768,821	37,302,348	34,455,397	
Supplies, food, and linen		6,627,842	6,639,982	33,593,273	31,244,463	
Purchased department functions		4,658,075	3,612,486	20,761,103	16,328,796	
Medical fees		2,098,008	1,964,758	9,551,956	9,800,010	
Other fees		4,178,407	2,177,101	13,889,111	7,117,934	
Depreciation		2,007,177	2,065,950	9,470,232	9,137,765	
All other expense		1,406,176	1,254,400	7,800,360	6,892,864	
Total operating expenses	-	48,373,405	40,777,629	233,701,233	205,620,314	
Income from operations	_	7,887,664	6,599,007	28,022,344	34,699,639	
Non-operating income:						
Donations		(500,000)	166,667	1,301,378	833,333	
Property taxes		333,333	333,333	1,666,667	1,666,667	
Investment income		2,636,873	(539,526)	(1,507,462)	(2,822,087)	
Taxes and licenses		0	0	0	(_,=_,=0,+,	
Income from subsidiaries		(3,289,616)	(1,762,960)	(15,285,277)	(13,435,782)	
Total non-operating income	-	(819,410)	(1,802,486)	(13,824,694)	(13,757,869)	
Operating and non-operating income		7,068,253	4,796,521	14,197,650	20,941,770	
Net assets to begin	-	866,974,399	826,499,809	859,845,002	810,354,560	
Net assets to end	\$	874,042,652 \$	831,296,330 \$	874,042,652 \$	831,296,330	
Net income excluding non-recurring items Non-recurring income (expense) from cost	\$	7,068,253 \$	4,796,521 \$	14,197,650 \$	20,459,992	
report settlements and re-openings and other non-recurring items	_	0	0	0	481,778	
Operating and non-operating income	\$	7,068,253 \$	4,796,521 \$	14,197,650 \$	20,941,770	
	-					

### SALINAS VALLEY MEMORIAL HOSPITAL SCHEDULES OF INVESTMENT INCOME November 30, 2022

Detail of other operating income:   Detail of products and services   259,325   257,633   534,754   552,480     Sale of products and services   88,232   25,256   253,209   415,509     Clinical trial flees   0   600   0   0   0   41,750     Clinical trial flees   0   600   0   0   0   0   0   0     Clinical trial flees   145,992   162,287   842,813   804,923     Clinical trial flees   315,748   256,963   1,470,115   2,292,491     Total   \$ 974,157   839,739   3,806,587   4,795,603     Detail of investment income:   Bank and payor interest   \$ 968,192   78,623   2,769,636   460,996     Income from investments   1,668,681   (815,516)   (4,094,547)   (3,306,176)     Gain or loss on property and equipment   0   (2,532)   (182,551)   23,093     Total   \$ 2,636,873   (639,526)   (1,507,462)   (2,822,087)     Detail of income from subsidiaries:   Salinas Valley Medical Center   (111,770)   (139,471)   (908,702)   (990,900)     Pulmonary Medicine Center   (112,477   (49,543)   (304,371)   (283,581)     Pulmonary Medicine Center   (12,477   (49,543)   (304,371)   (283,581)     Pulmolary Medicine Center   (12,477   (49,543)   (304,371)   (283,581)     Pulmolary Medicine Center   (14,247)   (49,494)   (606,969)   (663,966)     Endocrinology Clinic   (14,218)   (115,277)   (690,614)   (641,585)     Endocrinology Clinic   (14,2218)   (115,277)   (690,614)   (641,585)     Endocrinology Clinic   (14,248)   (15,449)   (606,969)   (663,966)     Endry Discharge Clinic   (26,451)   (303,611)   (146,410)   (141,585)     Endocrinology Clinic   (438,292)   (244,442)   (2,106,205)   (1,97,183)     Detail of north-PT   (6,524)   (36,647)   (36,647)   (36,647)   (36,647)     PrimeCare Medical Group   (78,596)   (17,584)   (23,94,173)   (2,017,582)     PrimeCare Medical Group   (78,596)   (17,584)   (23,94,173)   (2,017,582)     PrimeCare Medical Group   (78,		Month of November, F		Five months ended November 30,	
Delati of Income from subsidiaries:   Salinas Valley Medical Center: Pulmonary Medicine Center   \$ (11,70) \$ (139,471) \$ (282,2087) \$ (149,345) \$ (282,2087) \$ (149,345) \$ (199,900) \$ (199,900) \$ (143,550) \$ (199,900) \$ (143,550) \$ (199,900) \$ (143,560) \$ (199,900) \$ (143,560) \$ (199,900) \$ (143,560) \$ (199,900) \$ (143,560) \$ (199,900) \$ (143,560) \$ (199,900) \$ (143,560) \$ (199,900) \$ (143,560) \$ (199,900) \$ (143,560) \$ (199,900) \$ (143,560) \$ (199,900) \$ (143,560) \$ (199,900) \$ (143,560) \$ (199,900) \$ (143,560) \$ (199,900) \$ (143,560) \$ (199,900) \$ (143,560) \$ (199,900) \$ (143,560) \$ (199,900) \$ (					
Delati of Income from subsidiaries:   Salinas Valley Medical Center: Pulmonary Medicine Center   \$ (11,70) \$ (139,471) \$ (282,2087) \$ (149,345) \$ (282,2087) \$ (149,345) \$ (199,900) \$ (199,900) \$ (143,550) \$ (199,900) \$ (143,550) \$ (199,900) \$ (143,560) \$ (199,900) \$ (143,560) \$ (199,900) \$ (143,560) \$ (199,900) \$ (143,560) \$ (199,900) \$ (143,560) \$ (199,900) \$ (143,560) \$ (199,900) \$ (143,560) \$ (199,900) \$ (143,560) \$ (199,900) \$ (143,560) \$ (199,900) \$ (143,560) \$ (199,900) \$ (143,560) \$ (199,900) \$ (143,560) \$ (199,900) \$ (143,560) \$ (199,900) \$ (143,560) \$ (199,900) \$ (143,560) \$ (199,900) \$ (					
Discounts and scrap sale   259,325   257,633   534,754   552,480   Sale of products and services   88,232   25,266   253,209   416,509   Clinical trial fees   0   600   0   21,478   Stimulus Flunds   0   0   0   0   0   Rental income   145,992   162,287   842,813   804,923   Other   315,748   256,963   1,470,115   2,292,491   Total   \$974,157   \$839,739   \$3,806,587   \$4,795,603    Detail of investment income:   8   78,623   2,769,636   460,996   Income from investments   9,968,192   78,623   2,769,636   460,996   Income from investments   1,668,681   (615,616)   (4,094,547)   (3,306,176)   Gain or loss on property and equipment   0   (2,532)   (182,551)   23,093    Total   \$2,636,873   (539,526)   (1,507,462)   (2,822,087)    Detail of income from subsidiaries:   Salinas Valley Medical Center:   Pulmonary Medicine Center   (111,770)   (139,471)   (908,702)   (900,900)   Neurological Clinic   (12,047)   (48,543)   (304,371)   (233,581)   Palliative Care Clinic   (20,451)   (30,361)   (146,410)   (143,150)   Infectious Disease Clinic   (26,451)   (30,361)   (146,410)   (143,150)   Early Discharge Clinic   (432,292)   (134,444)   (806,989)   (63,096)   Early Discharge Clinic   (432,292)   (244,442)   (2,106,206)   (1,997,813)   OB/GYN Clinic   (10,4220)   (153,594)   (1,446,870)   (1,598,830)   Detail of mome Medical Group   (75,6596)   (17,569)   (1,298,752)   (1,444,774)   Siepe Center   (55,564)   (80,775)   (300,553)   (264,531)   PrimeCare Medical Group   (75,6596)   (17,76,86)   (1,76,877)   (1,90,7462)   Precision Ortho-MRI   0   0   0   0   0   Precision Ortho-MRI   (14,479)   (146,591)   (146,591)   (150,4477)   Neurosurgery   (17,889)   (13,64,71)   (16,307,583)   (17,52,61)   (12,27,787)   Neurosurgery   (17,889)   (13,64,71)   (13,64,71)   (12,77,789)   Precision Ortho-MRI   0   0   0   0   0   Precision Ortho-MRI   0   0   0   0   0   Precision Ortho-MRI   0   0   0   0   0	Detail of other operating income:				
Sale of products and services         88,232         25,256         253,209         415,509           Clinical trial feet         0         0         0         0         21,478           Stimulus Funds         0         0         0         0         21,478           Rental income         145,992         162,287         842,813         864,923           Other         315,748         256,963         1,470,115         2,292,491           Total         \$ 974,157         \$ 839,739         \$ 3,806,587         \$ 4,795,603           Detail of investment income:         Bank and payor interest income from investments         1,686,881         (615,616)         (4,094,547)         (3,306,176)           Gain or loss on property and equipment         0         (2,532)         (12,255)         2,3093           Total         \$ 2,636,873         \$ (539,526)         \$ (1,507,462)         \$ (2,822,087)           Detail of income from subsidiaries:           Salinas Valley Medicial Center:         Pulmonary Medicine Center         \$ (111,770)         \$ (19,047)         (48,543)         (304,371)         (28,329)         1,909,900           Neurological Clinic         (79,251)         (82,294)         (327,015)         (499,490)         1,909,900         1	Dietary revenue	\$ 164,860 \$	137,000 \$	705,696 \$	708,722
Clinical trial fees	Discounts and scrap sale	259,325	257,633	534,754	552,480
Stimulus Funds   0	Sale of products and services	88,232	25,256	253,209	415,509
Rental income					21,478
Detail of investment income:   Bank and payor interest   \$ 974,157   \$ 839,739   \$ 3,806,587   \$ 4,795,603     Detail of investment income:   Bank and payor interest   \$ 968,192   \$ 78,623   \$ 2,769,636   \$ 460,996     Income from investments   \$ 1,668,681   \$ (615,616)   \$ (4,094,547)   \$ (3,306,176)     Gain or loss on property and equipment   \$ 0 (2,532)   \$ (182,551)   \$ (2,822,087)     Detail of income from subsidiaries:   Salinas Valley Medical Center:   Pulmonary Medicine Center   \$ (111,770)   \$ (139,471)   \$ (908,702)   \$ (909,090)     Neurological Clinic   \$ (12,047)   \$ (48,543)   \$ (304,371)   \$ (233,581)     Palliative Care Clinic   \$ (79,251)   \$ (62,294)   \$ (327,015)   \$ (49,449)     Surgery Clinic   \$ (134,218)   \$ (115,277)   \$ (690,614)   \$ (641,855)     Endocrinology Clinic   \$ (194,621)   \$ (134,418)   \$ (806,999)   \$ (630,986)     Early Discharge Clinic   \$ (438,292)   \$ (244,442)   \$ (2,106,205)   \$ (1,997,183)     PrimeCare Medical Group   \$ (758,596)   \$ (17,564)   \$ (2,394,173)   \$ (2017,589)     PrimeCare Medical Group   \$ (758,596)   \$ (17,564)   \$ (2,394,173)   \$ (2017,589)     PrimeCare Medical Group   \$ (758,596)   \$ (17,564)   \$ (2,394,173)   \$ (2017,582)     PrimeCare Medical Group   \$ (55,664)   \$ (36,469)   \$ (12,03,168)   \$ (780,474)     Cardiac Surgery   \$ (368,742)   \$ (146,980)   \$ (1,203,158)   \$ (780,474)     Cardiac Surgery   \$ (368,742)   \$ (146,980)   \$ (1,203,158)   \$ (780,474)     Precision Ortho-MRI   \$ 0 0 0 0 0 0 0 0 0 0 0 0 0 0 0 0 0 0					
Detail of investment income:   Bank and payor interest   \$ 968, 192   \$ 78,623   \$ 2,769,636   \$ 460,996     Income from investments   \$ 1,668,681   (615,616)   (4,094,547)   (3,306,176)     Gain or loss on property and equipment   \$ 1,668,681   (615,616)   (4,094,547)   (3,306,176)     Gain or loss on property and equipment   \$ 1,668,681   (615,616)   (4,094,547)   (3,306,176)     Gain or loss on property and equipment   \$ 1,668,681   (615,616)   (4,094,547)   (3,306,176)     Gain or loss on property and equipment   \$ 2,636,873   (539,526)   (1,507,462)   (2,822,087)     Detail of income from subsidiaries:  Salinas Valley Medical Center:   Pulmonary Medicine Center   \$ (111,770)   (139,471)   (908,702)   (990,900)     Neurological Clinic   (12,047)   (48,543)   (304,371)   (283,581)     Pallilative Care Clinic   (79,251)   (82,294)   (327,015)   (439,449)     Surgery Clinic   (134,218)   (115,277)   (690,614)   (431,585)     Infectious Disease Clinic   (26,451)   (30,361)   (146,410)   (143,150)     Endocrinology Clinic   (134,218)   (115,277)   (690,614)   (683,096)     Early Discharge Clinic   (14,621)   (134,494)   (806,999)   (683,096)     Early Discharge Clinic   (401,220)   (153,504)   (1,448,870)   (1,559,830)     Original Clinic   (401,220)   (153,504)   (1,448,870)   (1,559,830)     Original Clinic   (107,818)   (68,128)   (1,298,752)   (1,444,774)     Cardiac Surgery   (368,742)   (146,900)   (1,203,158)   (700,474)     Precision Ortho-MRI   (10,7818)   (68,755)   (300,553)   (264,531)     Orecision Ortho-MRI   (10,43)   (10,43		,	- , -	,	,
Detail of investment income: Bank and payor interest   \$ 968,192 \$ 78,623 \$ 2,769,636 \$ 460,996   Income from investments   \$ 1,668,681   (615,616)   (4,094,547)   (3,306,176)   (2,532)   (182,551)   23,093   (162,532)   (182,551)   (2,3093)   (162,532)   (182,551)   (2,3093)   (162,532)   (182,551)   (2,3093)   (162,532)   (182,551)   (2,3093)   (162,532)   (182,551)   (2,2087)   (162,532)   (182,551)   (182	Other	315,/48	256,963	1,470,115	2,292,491
Bank and payor interest   \$ 968,192 \$ 78,623 \$ 2,769,636 \$ 460,996	Total	\$ 974,157 \$	839,739 \$	3,806,587 \$	4,795,603
Bank and payor interest   \$ 968,192 \$ 78,623 \$ 2,769,636 \$ 460,996					
Income from Investments   1,668,681   (615,616)   (4,094,547)   (3,306,176)   (30 or loss on property and equipment   0   (2,532)   (182,551)   23,093   (182,551)   23,093   (182,551)	Detail of investment income:				
Detail of Income from subsidiaries:	Bank and payor interest	\$ 968,192 \$	78,623 \$		460,996
Detail of income from subsidiaries:   Salinas Valley Medicial Center:   Pulmonary Medicine Center   \$ (111,770) \$ (139,471) \$ (908,702) \$ (990,900)   Neurological Clinic   (12,047) (48,543) (304,371) (283,581)   Palliative Care Clinic   (79,251) (82,294) (327,015) (439,449)   Surgery Clinic   (134,4218) (115,277) (690,614) (641,556)   Infectious Disease Clinic   (26,451) (30,361) (146,410) (143,150)   Endocrinology Clinic   (144,218) (113,4794) (806,969) (663,096)   (	Income from investments	1,668,681	(615,616)	(4,094,547)	(3,306,176)
Detail of income from subsidiaries:   Salinas Valley Medical Center:   Pulmonary Medicine Center   \$ (111,770) \$ (139,471) \$ (908,702) \$ (990,900)   Neurological Clinic   (12,047)   (48,543)   (304,371)   (283,581)   Palliative Care Clinic   (79,251)   (82,294)   (327,015)   (438,449)   Surgery Clinic   (134,218)   (115,277)   (690,614)   (641,685)   Infectious Disease Clinic   (26,451)   (30,361)   (146,410)   (143,150)   Endocrinology Clinic   (194,621)   (134,494)   (806,969)   (663,096)   Early Discharge Clinic   (438,292)   (244,442)   (2,106,205)   (1,997,183)   OB/GYN Clinic   (401,220)   (153,594)   (1,446,870)   (1,559,830)   PrimeCare Medical Group   (758,596)   (17,564)   (2,394,173)   (2,017,582)   Oncology Clinic   (107,818)   (68,166)   (1,298,752)   (1,444,774)   Cardiac Surgery   (368,742)   (146,980)   (1,203,158)   (780,474)   Siepe Center   (55,564)   (52,460)   (99,596)   (156,938)   Rheumatology   (64,385)   (68,755)   (300,553)   (264,531)   Precision Ortho-MDS   (344,796)   (80,753)   (1,775,261)   (1,227,787)   Precision Ortho-MDR   0 0 0 0 0 0   O 0   Precision Ortho-PT   (6,132)   (36,154)   (181,546)   (254,434)   Vaccine Clinic   0 (46,471)   (683)   (82,182)   Dermatology   (1,343)   (54,331)   (77,398)   (119,205)   Hospitalists   0 0 0 0 0 0 0   O 0 0   O 0 0   O 0 0   O 0 0   O 0 0   O 0 0 0   O 0 0 0   O 0 0 0   O 0 0   O 0 0 0   O 0 0   O 0 0   O 0 0 0   O 0	Gain or loss on property and equipment	0	(2,532)	(182,551)	23,093
Salinas Valley Medicia Center:         Pulmonary Medicine Center         \$ (111,770)         (139,471)         (908,702)         (990,900)           Neurological Clinic         (12,047)         (48,543)         (304,371)         (283,581)           Palliative Care Clinic         (79,251)         (82,294)         (327,015)         (439,449)           Surgery Clinic         (134,218)         (115,277)         (690,614)         (641,585)           Infectious Disease Clinic         (26,451)         (30,361)         (146,410)         (143,150)           Early Discharge Clinic         0         0         0         0         0         0           Cardiology Clinic         (438,292)         (24,442)         (2,106,205)         (1,997,183)           OB/GYN Clinic         (401,220)         (153,594)         (1,46,870)         (1,598,30)           DrimeCare Medical Group         (756,596)         (17,554)         (2,394,173)         (2,017,582)           Oncology Clinic         (107,818)         (68,126)         (1,298,752)         (1,444,774)           Cardiac Surgery         (368,742)         (146,980)         (1,203,158)         (780,474)           Cardiac Surgery         (368,742)         (146,980)         (1,203,158)         (780,474)	Total	\$ 2,636,873 \$	(539,526) \$	(1,507,462) \$	(2,822,087)
Salinas Valley Medicia Center:         Pulmonary Medicine Center         \$ (111,770)         (139,471)         (908,702)         (990,900)           Neurological Clinic         (12,047)         (48,543)         (304,371)         (283,581)           Palliative Care Clinic         (79,251)         (82,294)         (327,015)         (439,449)           Surgery Clinic         (134,218)         (115,277)         (690,614)         (641,585)           Infectious Disease Clinic         (26,451)         (30,361)         (146,410)         (143,150)           Early Discharge Clinic         0         0         0         0         0         0           Cardiology Clinic         (438,292)         (24,442)         (2,106,205)         (1,997,183)           OB/GYN Clinic         (401,220)         (153,594)         (1,46,870)         (1,598,30)           DrimeCare Medical Group         (756,596)         (17,554)         (2,394,173)         (2,017,582)           Oncology Clinic         (107,818)         (68,126)         (1,298,752)         (1,444,774)           Cardiac Surgery         (368,742)         (146,980)         (1,203,158)         (780,474)           Cardiac Surgery         (368,742)         (146,980)         (1,203,158)         (780,474)					
Pulmonary Medicine Center   \$ (111,770) \$ (139,471) \$ (908,702) \$ (990,900)     Neurological Clinic   (12,047)   (48,543)   (304,371)   (283,581)     Palliative Care Clinic   (79,251)   (82,294)   (327,015)   (439,449)     Surgery Clinic   (134,218)   (115,277)   (690,614)   (641,585)     Infectious Disease Clinic   (26,451)   (30,361)   (146,410)   (143,150)     Endocrinology Clinic   (194,621)   (134,494)   (806,969)   (663,096)     Early Discharge Clinic   0	Detail of income from subsidiaries:				
Neurologícal Clinic         (12,047)         (48,543)         (304,371)         (283,581)           Palliative Care Clinic         (79,251)         (82,294)         (327,015)         (439,449)           Surgery Clinic         (134,218)         (115,277)         (690,614)         (641,585)           Infectious Disease Clinic         (26,451)         (30,361)         (146,410)         (143,150)           Early Discharge Clinic         0 <td< td=""><td>Salinas Valley Medical Center:</td><td></td><td></td><td></td><td></td></td<>	Salinas Valley Medical Center:				
Palliative Care Clinic	Pulmonary Medicine Center	\$ (111,770) \$	(139,471) \$	(908,702) \$	(990,900)
Surgery Clinic         (134,218)         (115,277)         (690,614)         (641,585)           Infectious Disease Clinic         (26,451)         (30,361)         (146,10)         (143,150)           Endocrinology Clinic         (194,621)         (134,494)         (806,969)         (63,096)           Early Discharge Clinic         0         0         0         0         0           OB/GYN Clinic         (401,220)         (153,594)         (1,446,870)         (1,558,830)           PrimeCare Medical Group         (758,596)         (17,564)         (2,394,173)         (2,017,582)           Oncology Clinic         (107,818)         (68,126)         (1,298,752)         (1444,774)           Cardiac Surgery         (368,742)         (146,980)         (1,203,158)         (780,474)           Sleep Center         (55,564)         (52,460)         (99,596)         (156,938)           Rheumatology         (64,385)         (68,775)         (300,553)         (264,531)           Precision Ortho MDs         (344,796)         (80,753)         (1,775,261)         (12,227,787)           Precision Ortho-PT         (6,132)         (36,154)         (181,546)         (254,434)           Vaccine Clinic         0         (46,471)         (683) <td>Neurological Clinic</td> <td>(12,047)</td> <td>(48,543)</td> <td>(304,371)</td> <td>(283,581)</td>	Neurological Clinic	(12,047)	(48,543)	(304,371)	(283,581)
Infectious Disease Clinic (26,451) (30,361) (146,410) (143,150) Endocrinology Clinic (194,621) (134,494) (806,999) (663,096) (663,096) (630,096) (		(79,251)	, ,	(327,015)	(439,449)
Endocrinology Clinic (194,621) (134,494) (806,969) (663,096) Early Discharge Clinic 0 0 0 0 0 0 0 0 0 0 0 0 0 0 0 0 0 0 0	0 ,	, ,	(115,277)	(690,614)	, ,
Early Discharge Clinic         0		. , ,	, ,	, ,	, , ,
Cardiology Clinic         (438,292)         (244,442)         (2,106,205)         (1,997,183)           OB/GYN Clinic         (401,220)         (153,594)         (1,446,870)         (1,559,830)           PrimeCare Medical Group         (758,596)         (17,564)         (2,394,173)         (2,017,582)           Oncology Clinic         (107,818)         (68,126)         (1,298,752)         (1,444,774)           Cardiac Surgery         (368,742)         (146,980)         (1,203,158)         (780,474)           Sleep Center         (55,564)         (52,460)         (99,596)         (156,938)           Rheumatology         (64,385)         (68,775)         (300,553)         (264,531)           Precision Ortho-MRI         0         0         0         0           Precision Ortho-PT         (6,132)         (36,154)         (181,546)         (254,434)           Vaccine Clinic         0         (46,471)         (683)         (82,182)           Dermatology         (1,343)         (54,381)         (77,398)         (119,205)           Hospitalists         0         0         0         0         0           Behavioral Health         (32,677)         (77,246)         (150,164)         (362,524)         144 <td><del></del></td> <td>(194,621)</td> <td>(134,494)</td> <td>, ,</td> <td>(663,096)</td>	<del></del>	(194,621)	(134,494)	, ,	(663,096)
OB/GYN Clinic         (401,220)         (153,594)         (1,446,870)         (1,559,830)           PrimeCare Medical Group         (758,596)         (17,564)         (2,394,173)         (2,017,582)           Oncology Clinic         (107,818)         (68,126)         (1,298,752)         (1,444,774)           Cardiac Surgery         (368,742)         (146,980)         (1,203,158)         (780,474)           Sleep Center         (55,564)         (52,460)         (99,596)         (156,938)           Rheumatology         (64,385)         (68,775)         (300,553)         (264,531)           Precision Ortho-MRI         0         0         0         0         0           Precision Ortho-PT         (6,132)         (36,154)         (181,546)         (254,434)           Vaccine Clinic         0         (46,471)         (683)         (82,182)           Dermatology         (1,343)         (54,381)         (77,398)         (119,205)           Hospitalists         0         0         0         0         0           Behavioral Health         (32,677)         (77,246)         (150,164)         (362,524)         149,204         146,591)         (120,994)         Multi-Specialty-RR         16,825         31,976         6	, ,		-		0
PrimeCare Medical Group         (758,596)         (17,564)         (2,394,173)         (2,017,582)           Oncology Clinic         (107,818)         (68,126)         (1,298,752)         (1,444,774)           Cardiac Surgery         (368,742)         (146,980)         (1,203,158)         (780,474)           Sleep Center         (55,564)         (52,460)         (99,596)         (156,938)           Rheumatology         (64,385)         (68,775)         (300,553)         (264,531)           Precision Ortho MDs         (344,796)         (80,753)         (1,775,261)         (1,227,787)           Precision Ortho-MRI         0         0         0         0         0         0           Precision Ortho-PT         (6,132)         (36,154)         (181,546)         (254,434)         Vaccine Clinic         0         (46,471)         (683)         (82,182)           Dermatology         (1,343)         (54,381)         (77,398)         (119,205)           Hospitalists         0         0         0         0         0           Behavioral Health         (32,677)         (77,246)         (150,164)         (362,524)           Pediatric Diabetes         (46,126)         (59,679)         (228,380)         (234,717)	•	, ,	, ,	, , ,	, , ,
Oncology Clinic         (107,818)         (68,126)         (1,298,752)         (1,444,774)           Cardiac Surgery         (368,742)         (146,980)         (1,203,158)         (780,474)           Sleep Center         (55,564)         (52,460)         (99,596)         (156,938)           Rheumatology         (64,385)         (68,775)         (300,553)         (264,531)           Precision Ortho MDs         (344,796)         (80,753)         (1,775,261)         (1,227,787)           Precision Ortho-MRI         0         0         0         0         0           Precision Ortho-PT         (6,132)         (36,154)         (181,546)         (254,434)           Vaccine Clinic         0         (46,471)         (683)         (82,182)           Dermatology         (1,343)         (54,381)         (77,398)         (119,205)           Hospitalists         0         0         0         0         0         0           Behavioral Health         (32,677)         (77,246)         (150,164)         (36,5254)         149,205         146,591)         (120,994)         146,591)         (120,994)         1416,591)         (120,994)         1416,591)         (120,994)         1416,591)         (120,994)         1416,591)		• •		, ,	
Cardiac Surgery         (368,742)         (146,980)         (1,203,158)         (780,474)           Sleep Center         (55,564)         (52,460)         (99,596)         (156,938)           Rheumatology         (64,385)         (68,775)         (300,553)         (264,531)           Precision Ortho MDs         (344,796)         (80,753)         (1,775,261)         (1,227,787)           Precision Ortho-MRI         0         0         0         0         0           Precision Ortho-PT         (6,132)         (36,154)         (181,546)         (254,434)           Vaccine Clinic         0         (46,471)         (683)         (82,182)           Dermatology         (1,343)         (54,381)         (77,398)         (119,205)           Hospitalists         0         0         0         0         0         0         0           Behavioral Health         (32,677)         (77,246)         (150,164)         (362,524)         149,204         146,591)         (192,994)         146,591)         (120,994)         146,591)         (120,994)         146,591)         (120,994)         1446,591)         (120,994)         146,591)         (120,994)         146,591)         (120,994)         146,591)         (120,994)         146,	•	, ,	· · /	, ,	
Sleep Center         (55,564)         (52,460)         (99,596)         (156,938)           Rheumatology         (64,385)         (68,775)         (300,553)         (264,531)           Precision Ortho MDs         (344,796)         (80,753)         (1,775,261)         (1,227,787)           Precision Ortho-MRI         0         0         0         0         0           Precision Ortho-PT         (6,132)         (36,154)         (181,546)         (254,434)           Vaccine Clinic         0         (46,471)         (683)         (82,182)           Dermatology         (1,343)         (54,381)         (77,398)         (119,205)           Hospitalists         0         0         0         0         0         0           Behavioral Health         (32,677)         (77,246)         (150,164)         (362,524)         16,825         16,825         16,9679)         (228,380)         (234,717)         Neurosurgery         (17,899)         (20,749)         (146,591)         (120,994)         Multi-Specialty-RR         16,825         31,976         64,046         50,576         8d(6,632)         (1,196,516)         Salinas Family Practice         (53,339)         13,613         (454,376)         (375,839)         Urology         20,154	0,	, ,	, ,	, , ,	, , ,
Rheumatology         (64,385)         (68,775)         (300,553)         (264,531)           Precision Ortho MDs         (344,796)         (80,753)         (1,775,261)         (1,227,787)           Precision Ortho-MRI         0         0         0         0           Precision Ortho-PT         (6,132)         (36,154)         (181,546)         (254,434)           Vaccine Clinic         0         (46,471)         (683)         (82,182)           Dermatology         (1,343)         (54,381)         (77,398)         (119,205)           Hospitalists         0         0         0         0         0           Behavioral Health         (32,677)         (77,246)         (150,164)         (362,524)         149,205         146,591         19,205         146,591         19,205         146,591         19,205         146,591         119,205         146,591         119,205         146,591         119,205         146,591         119,205         146,512         15,344         146,552         14,717         146,591         120,994         146,591         120,994         146,591         120,994         146,591         120,994         1416,591         120,994         146,591         120,994         141,6591         120,994         141,9	<b>5</b> ,	• •		•	, ,
Precision Ortho MDs         (344,796)         (80,753)         (1,775,261)         (1,227,787)           Precision Ortho-MRI         0         0         0         0         0           Precision Ortho-PT         (6,132)         (36,154)         (181,546)         (254,434)           Vaccine Clinic         0         (46,471)         (683)         (82,182)           Dermatology         (1,343)         (54,381)         (77,398)         (119,205)           Hospitalists         0         0         0         0         0           Behavioral Health         (32,677)         (77,246)         (150,164)         (362,524)           Pediatric Diabetes         (46,126)         (59,679)         (228,380)         (234,717)           Neurosurgery         (17,899)         (20,749)         (146,591)         (120,994)           Multi-Specialty-RR         16,825         31,976         64,046         50,576           Radiology         (230,896)         (84,842)         (866,632)         (1,196,516)           Salinas Family Practice         (53,339)         13,613         (454,376)         (375,839)           Urology         20,154         0         (457,190)         0           Total SVMC         <	•	, ,	1	, , ,	, ,
Precision Ortho-MRI         0         0         0         0           Precision Ortho-PT         (6,132)         (36,154)         (181,546)         (254,434)           Vaccine Clinic         0         (46,471)         (683)         (82,182)           Dermatology         (1,343)         (54,381)         (77,398)         (119,205)           Hospitalists         0         0         0         0         0           Behavioral Health         (32,677)         (77,246)         (150,164)         (362,524)           Pediatric Diabetes         (46,126)         (59,679)         (228,380)         (234,717)           Neurosurgery         (17,899)         (20,749)         (146,591)         (120,994)           Multi-Specialty-RR         16,825         31,976         64,046         50,576           Radiology         (230,896)         (84,842)         (866,632)         (1,196,516)           Salinas Family Practice         (53,339)         13,613         (454,376)         (375,839)           Urology         20,154         0         (457,190)         0           Total SVMC         (3,449,204)         (1,717,067)         (16,307,563)         (15,306,695)           Doctors on Duty         84,670	<b>5</b> ,	, ,		, ,	. ,
Precision Ortho-PT         (6,132)         (36,154)         (181,546)         (254,434)           Vaccine Clinic         0         (46,471)         (683)         (82,182)           Dermatology         (1,343)         (54,381)         (77,398)         (119,205)           Hospitalists         0         0         0         0           Behavioral Health         (32,677)         (77,246)         (150,164)         (362,524)           Pediatric Diabetes         (46,126)         (59,679)         (228,380)         (234,717)           Neurosurgery         (17,899)         (20,749)         (146,591)         (120,994)           Multi-Specialty-RR         16,825         31,976         64,046         50,576           Radiology         (230,896)         (84,842)         (866,632)         (1,196,516)           Salinas Family Practice         (53,339)         13,613         (454,376)         (375,839)           Urology         20,154         0         (457,190)         0           Total SVMC         (3,449,204)         (1,717,067)         (16,307,563)         (15,306,695)           Doctors on Duty         84,670         (311,670)         397,775         166,004           Vantage Surgery Center         0 <td></td> <td>` ' '</td> <td></td> <td>`</td> <td>,</td>		` ' '		`	,
Vaccine Clinic         0         (46,471)         (683)         (82,182)           Dermatology         (1,343)         (54,381)         (77,398)         (119,205)           Hospitalists         0         0         0         0         0           Behavioral Health         (32,677)         (77,246)         (150,164)         (362,524)           Pediatric Diabetes         (46,126)         (59,679)         (228,380)         (234,717)           Neurosurgery         (17,899)         (20,749)         (146,591)         (120,994)           Multi-Specialty-RR         16,825         31,976         64,046         50,576           Radiology         (230,896)         (84,842)         (866,632)         (1,196,516)           Salinas Family Practice         (53,339)         13,613         (454,376)         (375,839)           Urology         20,154         0         (457,190)         0           Total SVMC         (3,449,204)         (1,717,067)         (16,307,563)         (15,306,695)           Doctors on Duty         84,670         (311,670)         397,775         166,004           Vantage Surgery Center         0         55,213         0         150,516           LPCH NICU JV         0					
Dermatology         (1,343)         (54,381)         (77,398)         (119,205)           Hospitalists         0         0         0         0         0           Behavioral Health         (32,677)         (77,246)         (150,164)         (362,524)           Pediatric Diabetes         (46,126)         (59,679)         (228,380)         (234,717)           Neurosurgery         (17,899)         (20,749)         (146,591)         (120,994)           Multi-Specialty-RR         16,825         31,976         64,046         50,576           Radiology         (230,896)         (84,842)         (866,632)         (1,196,516)           Salinas Family Practice         (53,339)         13,613         (454,376)         (375,839)           Urology         20,154         0         (457,190)         0           Total SVMC         (3,449,204)         (1,717,067)         (16,307,563)         (15,306,695)           Doctors on Duty         84,670         (311,670)         397,775         166,004           Vantage Surgery Center         0         55,213         0         150,516           LPCH NICU JV         0         0         0         0           Central Coast Health Connect         0		· · · · · ·	· · /	`	
Hospitalists         0         0         0         0           Behavioral Health         (32,677)         (77,246)         (150,164)         (362,524)           Pediatric Diabetes         (46,126)         (59,679)         (228,380)         (234,717)           Neurosurgery         (17,899)         (20,749)         (146,591)         (120,994)           Multi-Specialty-RR         16,825         31,976         64,046         50,576           Radiology         (230,896)         (84,842)         (866,632)         (1,196,516)           Salinas Family Practice         (53,339)         13,613         (454,376)         (375,839)           Urology         20,154         0         (457,190)         0           Total SVMC         (3,449,204)         (1,717,067)         (16,307,563)         (15,306,695)           Doctors on Duty         84,670         (311,670)         397,775         166,004           Vantage Surgery Center         0         55,213         0         150,516           LPCH NICU JV         0         0         0         0           Central Coast Health Connect         0         0         0         0           Monterey Peninsula Surgery Center         131,188         210,512			, , ,		. ,
Behavioral Health         (32,677)         (77,246)         (150,164)         (362,524)           Pediatric Diabetes         (46,126)         (59,679)         (228,380)         (234,717)           Neurosurgery         (17,899)         (20,749)         (146,591)         (120,994)           Multi-Specialty-RR         16,825         31,976         64,046         50,576           Radiology         (230,896)         (84,842)         (866,632)         (1,196,516)           Salinas Family Practice         (53,339)         13,613         (454,376)         (375,839)           Urology         20,154         0         (457,190)         0           Total SVMC         (3,449,204)         (1,717,067)         (16,307,563)         (15,306,695)           Doctors on Duty         84,670         (311,670)         397,775         166,004           Vantage Surgery Center         0         55,213         0         150,516           LPCH NICU JV         0         0         0         0         0           Central Coast Health Connect         0         0         0         0         0         0           Monterey Peninsula Surgery Center         131,188         210,512         596,143         1,245,882 <t< td=""><td></td><td>· · . , ,</td><td>, ,</td><td></td><td>' - '</td></t<>		· · . , ,	, ,		' - '
Pediatric Diabetes         (46,126)         (59,679)         (228,380)         (234,717)           Neurosurgery         (17,899)         (20,749)         (146,591)         (120,994)           Multi-Specialty-RR         16,825         31,976         64,046         50,576           Radiology         (230,896)         (84,842)         (866,632)         (1,196,516)           Salinas Family Practice         (53,339)         13,613         (454,376)         (375,839)           Urology         20,154         0         (457,190)         0           Total SVMC         (3,449,204)         (1,717,067)         (16,307,563)         (15,306,695)           Doctors on Duty         84,670         (311,670)         397,775         166,004           Vantage Surgery Center         0         55,213         0         150,516           LPCH NICU JV         0         0         0         0           Central Coast Health Connect         0         0         0         0           Monterey Peninsula Surgery Center         131,188         210,512         596,143         1,245,882           Aspire/CHI/Coastal         (74,597)         (88,341)         (132,122)         (120,610)           Apex         0			-		-
Neurosurgery         (17,899)         (20,749)         (146,591)         (120,994)           Multi-Specialty-RR         16,825         31,976         64,046         50,576           Radiology         (230,896)         (84,842)         (866,632)         (1,196,516)           Salinas Family Practice         (53,339)         13,613         (454,376)         (375,839)           Urology         20,154         0         (457,190)         0           Total SVMC         (3,449,204)         (1,717,067)         (16,307,563)         (15,306,695)           Doctors on Duty         84,670         (311,670)         397,775         166,004           Vantage Surgery Center         0         55,213         0         150,516           LPCH NICU JV         0         0         0         0           Central Coast Health Connect         0         0         0         0           Monterey Peninsula Surgery Center         131,188         210,512         596,143         1,245,882           Aspire/CHI/Coastal         (74,597)         (88,341)         (132,122)         (120,610)           Apex         0         7,044         0         67,042           21st Century Oncology         (18,264)         37,205		,	, ,	, ,	, , ,
Multi-Specialty-RR         16,825         31,976         64,046         50,576           Radiology         (230,896)         (84,842)         (866,632)         (1,196,516)           Salinas Family Practice         (53,339)         13,613         (454,376)         (375,839)           Urology         20,154         0         (457,190)         0           Total SVMC         (3,449,204)         (1,717,067)         (16,307,563)         (15,306,695)           Doctors on Duty         84,670         (311,670)         397,775         166,004           Vantage Surgery Center         0         55,213         0         150,516           LPCH NICU JV         0         0         0         0           Central Coast Health Connect         0         0         0         0           Monterey Peninsula Surgery Center         131,188         210,512         596,143         1,245,882           Aspire/CHI/Coastal         (74,597)         (88,341)         (132,122)         (120,610)           Apex         0         7,044         0         67,042           21st Century Oncology         (18,264)         37,205         (46,210)         158,220           Monterey Bay Endoscopy Center         36,591         4		, ,	, ,	( , ,	, ,
Radiology         (230,896)         (84,842)         (866,632)         (1,196,516)           Salinas Family Practice         (53,339)         13,613         (454,376)         (375,839)           Urology         20,154         0         (457,190)         0           Total SVMC         (3,449,204)         (1,717,067)         (16,307,563)         (15,306,695)           Doctors on Duty         84,670         (311,670)         397,775         166,004           Vantage Surgery Center         0         55,213         0         150,516           LPCH NICU JV         0         0         0         0           Central Coast Health Connect         0         0         0         0           Monterey Peninsula Surgery Center         131,188         210,512         596,143         1,245,882           Aspire/CHI/Coastal         (74,597)         (88,341)         (132,122)         (120,610)           Apex         0         7,044         0         67,042           21st Century Oncology         (18,264)         37,205         (46,210)         158,220           Monterey Bay Endoscopy Center         36,591         44,144         206,699         203,859	<del>-</del> -		, ,	, ,	. ,
Salinas Family Practice         (53,339)         13,613         (454,376)         (375,839)           Urology         20,154         0         (457,190)         0           Total SVMC         (3,449,204)         (1,717,067)         (16,307,563)         (15,306,695)           Doctors on Duty         84,670         (311,670)         397,775         166,004           Vantage Surgery Center         0         55,213         0         150,516           LPCH NICU JV         0         0         0         0           Central Coast Health Connect         0         0         0         0           Monterey Peninsula Surgery Center         131,188         210,512         596,143         1,245,882           Aspire/CHI/Coastal         (74,597)         (88,341)         (132,122)         (120,610)           Apex         0         7,044         0         67,042           21st Century Oncology         (18,264)         37,205         (46,210)         158,220           Monterey Bay Endoscopy Center         36,591         44,144         206,699         203,859					
Urology Total SVMC         20,154 (3,449,204)         0 (1,717,067)         (457,190) (16,307,563)         0 (15,306,695)           Doctors on Duty Vantage Surgery Center         84,670 0 0 0 0 0 0 0 0 0 0 0 0 0 0 0 0 0 0	0,	, ,	, ,	, ,	, ,
Total SVMC         (3,449,204)         (1,717,067)         (16,307,563)         (15,306,695)           Doctors on Duty Vantage Surgery Center         84,670         (311,670)         397,775         166,004           Vantage Surgery Center         0         55,213         0         150,516           LPCH NICU JV         0         0         0         0           Central Coast Health Connect         0         0         0         0           Monterey Peninsula Surgery Center         131,188         210,512         596,143         1,245,882           Aspire/CHI/Coastal         (74,597)         (88,341)         (132,122)         (120,610)           Apex         0         7,044         0         67,042           21st Century Oncology         (18,264)         37,205         (46,210)         158,220           Monterey Bay Endoscopy Center         36,591         44,144         206,699         203,859		, ,		, ,	' - '
Vantage Surgery Center         0         55,213         0         150,516           LPCH NICU JV         0         0         0         0           Central Coast Health Connect         0         0         0         0           Monterey Peninsula Surgery Center         131,188         210,512         596,143         1,245,882           Aspire/CHI/Coastal         (74,597)         (88,341)         (132,122)         (120,610)           Apex         0         7,044         0         67,042           21st Century Oncology         (18,264)         37,205         (46,210)         158,220           Monterey Bay Endoscopy Center         36,591         44,144         206,699         203,859	0,			• •	-
Vantage Surgery Center         0         55,213         0         150,516           LPCH NICU JV         0         0         0         0           Central Coast Health Connect         0         0         0         0           Monterey Peninsula Surgery Center         131,188         210,512         596,143         1,245,882           Aspire/CHI/Coastal         (74,597)         (88,341)         (132,122)         (120,610)           Apex         0         7,044         0         67,042           21st Century Oncology         (18,264)         37,205         (46,210)         158,220           Monterey Bay Endoscopy Center         36,591         44,144         206,699         203,859	Doctors on Duty	84 670	(311 670)	307 775	166 004
LPCH NICU JV         0         0         0         0           Central Coast Health Connect         0         0         0         0           Monterey Peninsula Surgery Center         131,188         210,512         596,143         1,245,882           Aspire/CHI/Coastal         (74,597)         (88,341)         (132,122)         (120,610)           Apex         0         7,044         0         67,042           21st Century Oncology         (18,264)         37,205         (46,210)         158,220           Monterey Bay Endoscopy Center         36,591         44,144         206,699         203,859		, , , , , , , , , , , , , , , , , , ,	, ,		
Central Coast Health Connect         0         0         0         0           Monterey Peninsula Surgery Center         131,188         210,512         596,143         1,245,882           Aspire/CHI/Coastal         (74,597)         (88,341)         (132,122)         (120,610)           Apex         0         7,044         0         67,042           21st Century Oncology         (18,264)         37,205         (46,210)         158,220           Monterey Bay Endoscopy Center         36,591         44,144         206,699         203,859					
Monterey Peninsula Surgery Center         131,188         210,512         596,143         1,245,882           Aspire/CHI/Coastal         (74,597)         (88,341)         (132,122)         (120,610)           Apex         0         7,044         0         67,042           21st Century Oncology         (18,264)         37,205         (46,210)         158,220           Monterey Bay Endoscopy Center         36,591         44,144         206,699         203,859					
Aspire/CHI/Coastal       (74,597)       (88,341)       (132,122)       (120,610)         Apex       0       7,044       0       67,042         21st Century Oncology       (18,264)       37,205       (46,210)       158,220         Monterey Bay Endoscopy Center       36,591       44,144       206,699       203,859					
Apex         0         7,044         0         67,042           21st Century Oncology         (18,264)         37,205         (46,210)         158,220           Monterey Bay Endoscopy Center         36,591         44,144         206,699         203,859	, , ,				
21st Century Oncology       (18,264)       37,205       (46,210)       158,220         Monterey Bay Endoscopy Center       36,591       44,144       206,699       203,859	•	• • •		, ,	, ,
Monterey Bay Endoscopy Center 36,591 44,144 206,699 203,859	•				,
Total \$ (3,289,616) \$ (1,762,960) \$ (15,285,277) \$ (13,435,782)		, ,		, ,	
	Total	\$ (3,289,616) \$	(1,762,960) \$	(15,285,277) \$	(13,435,782)

### SALINAS VALLEY MEMORIAL HOSPITAL BALANCE SHEETS November 30, 2022

		Current year	Prior year
ASSETS			
Current assets:			
Cash and cash equivalents	\$	284,817,161 \$	328,724,105
Patient accounts receivable, net of estimated		05.040.000	00 000 055
uncollectibles of \$29,973,183 Supplies inventory at cost		85,648,398	83,066,255
Other current assets		7,742,643 19,748,368	8,738,670 12,111,594
Other current assets	_	13,740,300	12,111,004
Total current assets	_	397,956,569	432,640,624
Assets whose use is limited or restricted by board	_	153,117,308	147,551,374
Capital assets:			
Land and construction in process		44,208,973	37,065,568
Other capital assets, net of depreciation		195,147,275	203,729,231
Total capital assets	_	239,356,248	240,794,799
Other assets:			
Investment in Securities		142,841,904	143,928,669
Investment in SVMC		11,647,436	13,600,249
Investment in Aspire/CHI/Coastal		1,511,578	3,656,282
Investment in other affiliates		23,860,209	21,398,142
Net pension asset	_	(562,697)	3,714,164
Total other assets	_	179,298,430	186,297,506
Deferred pension outflows	_	95,401,205	50,119,236
	\$	1,065,129,760 \$	1,057,403,539
LIABILITIES AND NET ASSETS			
Current liabilities:			
Accounts payable and accrued expenses	\$	65,194,445 \$	56,318,359
Due to third party payers	φ	17,909,653	53,987,693
Current portion of self-insurance liability		17,797,144	17,659,524
Total current liabilities	_	100,901,242	127,965,576
Total darrent habilities		100,001,242	121,000,010
Long term portion of workers comp liability	_	14,058,922	14,556,513
Total liabilities	_	114,960,164	142,522,089
Pension liability	_	76,126,944	83,585,120
Net assets:			
Invested in capital assets, net of related debt		239,356,248	240,794,799
Unrestricted		634,686,404	590,501,531
	_	,,	, ,
Total net assets	_	874,042,652	831,296,330
	\$_	1,065,129,760 \$	1,057,403,539

### SALINAS VALLEY MEMORIAL HOSPITAL SUMMARY INCOME STATEMENT November 30, 2022

		Month of Nov	ember,	Five months ended November 30,			
	_	current year	prior year	current year	prior year		
Operating revenue: Net patient revenue Other operating revenue	\$	55,286,912 \$ 974,157	46,536,897 \$ 839,739	5 257,916,990 \$ 3,806,587	235,524,350 4,795,603		
Total operating revenue	_	56,261,069	47,376,636	261,723,577	240,319,953		
Total operating expenses		48,373,405	40,777,629	233,701,233	205,620,314		
Total non-operating income	_	(819,410)	(1,802,486)	(13,824,694)	(13,757,869)		
Operating and non-operating income	\$_	7,068,253 \$_	4,796,521 \$	514,197,650_\$	20,941,770		

### SALINAS VALLEY MEMORIAL HOSPITAL BALANCE SHEETS November 30, 2022

	_	Current year		Prior year
ASSETS:				
Current assets Assets whose use is limited or restricted by board Capital assets Other assets Deferred pension outflows	\$	397,956,569 153,117,308 239,356,248 179,298,430 95,401,205	\$ 	432,640,624 147,551,374 240,794,799 186,297,506 50,119,236
	\$ <sub>=</sub>	1,065,129,760	\$_	1,057,403,539
LIABILITIES AND EQUITY:				
Current liabilities Long term liabilities Net assets	_	100,901,242 14,058,922 76,126,944 874,042,652	. <u>-</u>	127,965,576 14,556,513 83,585,120 831,296,330
	\$ <u>_</u>	1,065,129,760	\$_	1,057,403,539

### SALINAS VALLEY MEMORIAL HOSPITAL STATEMENTS OF REVENUE AND EXPENSES - BUDGET VS. ACTUAL November 30, 2022

	Month of November,				Five months ended November 30,			
	Actual	Budget	Variance	% Var	Actual	Budget	Variance	% Var
Operating revenue:								
Gross billed charges	\$ 231,571,497	\$ 202.877.354	28,694,143	14.14% \$	1,130,499,162	\$ 1,034,664,126	95,835,036	9.26%
Dedutions from revenue	176,284,585	156,658,675	19,625,910	12.53%	872,582,172	796,963,582	75,618,590	9.49%
Net patient revenue	55,286,912	46,218,678	9,068,234	19.62%	257,916,990	237,700,544	20,216,446	8.51%
Other operating revenue	974,157	1,374,687	(400,530)	-29.14%	3,806,587	6,873,433	(3,066,846)	-44.62%
Total operating revenue	56,261,069	47,593,365	8,667,704	18.21%	261,723,577	244,573,977	17,149,600	7.01%
Operating expenses:								/
Salaries and wages	16,922,532	15,780,086	1,142,446	7.24%	87,092,024	80,625,020	6,467,004	8.02%
Compensated absences	3,041,626	3,056,343	(14,717)	-0.48%	14,240,826	15,191,794	(950,968)	-6.26%
Employee benefits	7,433,562	6,622,386	811,176	12.25%	37,302,348	35,909,422	1,392,926	3.88%
Supplies, food, and linen	6,627,842	6,213,598	414,244	6.67%	33,593,273	31,680,883	1,912,390	6.04%
Purchased department functions	4,658,075	3,490,994	1,167,081	33.43%	20,761,103	17,455,034	3,306,069	18.94%
Medical fees	2,098,008	2,026,754	71,254	3.52%	9,551,956	10,133,771	(581,815)	-5.74%
Other fees	4,178,407	1,918,626	2,259,781	117.78%	13,889,111	10,593,680	3,295,431	31.11%
Depreciation	2,007,177	1,910,820	96,357	5.04%	9,470,232	9,526,434	(56,202)	-0.59%
All other expense	1,406,176	1,732,165	(325,989)	-18.82%	7,800,360	8,765,813	(965,453)	-11.01%
Total operating expenses	48,373,405	42,751,772	5,621,633	13.15%	233,701,233	219,881,852	13,819,381	6.28%
Income from operations	7,887,664	4,841,593	3,046,071	62.91%	28,022,344	24,692,125	3,330,219	13.49%
Non-operating income:								
Donations	(500,000)	166,667	(666,667)	-400.00%	1,301,378	833,333	468,045	56.17%
Property taxes	333,333	333,333	(0)	0.00%	1,666,667	1,666,667	0	0.00%
Investment income	2,636,873	129,915	2,506,957	1929.68%	(1,507,462)	649,577	(2,157,040)	-332.07%
Income from subsidiaries	(3,289,616)	(3,472,193)	182,577	-5.26%	(15,285,277)	(17,275,661)	1,990,384	-11.52%
Total non-operating income	(819,410)	(2,842,277)	2,022,867	-71.17%	(13,824,694)	(14,126,084)	301,389	-2.13%
Operating and non-operating incon	ne \$7,068,254_	\$1,999,316_	5,068,938	253.53% \$	14,197,650	\$10,566,041_	3,631,608	34.37%

	Month o	of Nov	Five mont	hs to date	
	2021	2022	2020-21	2021-22	Variance
NEWBORN STATISTICS					
Medi-Cal Admissions	38	42	213	195	(18)
Other Admissions	102	98	475	443	(32)
Total Admissions	140	140	688	638	(50)
Medi-Cal Patient Days	62	64	326	303	(23)
Other Patient Days	152	135	781	(104)	(885)
Total Patient Days of Care	214	199	1,107	199	(908)
Average Daily Census	7.1	6.6	7.2	1.3	(5.9)
Medi-Cal Average Days	1.6	1.6	1.6	1.6	0.1
Other Average Days	1.1	1.5	1.6	-0.2	(1.9)
Total Average Days Stay	1.6	1.5	1.6	0.3	(1.3)
ADI II TO 9 DEDIATRICO					
ADULTS & PEDIATRICS	255	444	4 504	4.050	204
Medicare Admissions	355	414	1,594	1,958	364
Medi-Cal Admissions	279	310	1,198	1,463	265
Other Admissions	418	317	1,505	1,575	70
Total Admissions	1,052	1,041	4,297	4,996	699
Medicare Patient Days	1,435	1,718	6,886	8,088	1,202
Medi-Cal Patient Days	1,071	1,122	5,082	5,766	684
Other Patient Days	1,011	1,477	4,752	(9,537)	(14,289)
Total Patient Days of Care	3,517	4,317	16,720	4,317	(12,403)
Average Daily Census	117.2	143.9	109.3	28.2	(81.1)
Medicare Average Length of Stay	4.1	4.3	4.2	4.2	(0.1)
Medi-Cal AverageLength of Stay	3.8	3.3	3.4	3.5	0.0
Other Average Length of Stay	2.5	3.6	2.5	-4.8	(7.3)
Total Average Length of Stay	3.4	3.8	3.3	8.0	(2.5)
Deaths	31	17	131	103	(28)
Total Patient Days	3,731	4,516	17,827	4,516	(13,311)
Medi-Cal Administrative Days	2	6	76	38	(38)
Medicare SNF Days	0	0	0	0	0
Over-Utilization Days	0	0	0	0	0
Total Non-Acute Days	2	6	76	38	(38)
Percent Non-Acute	0.05%	0.13%	0.43%	0.84%	0.42%

	Month o	of Nov	Five mont	hs to date	
	2021	2022	2020-21	2021-22	Variance
PATIENT DAYS BY LOCATION					
Level I	286	463	1,327	463	(864)
Heart Center	36	431	1,326	431	(895)
Monitored Beds	819	642	3,897	642	(3,255)
Single Room Maternity/Obstetrics	349	347	1,759	347	(1,412)
Med/Surg - Cardiovascular	778	990	3,177	990	(2,187)
Med/Surg - Oncology	304	226	1,419	226	(1,193)
Med/Surg - Rehab	445	633	2,059	633	(1,426)
Pediatrics	93	153	442	153	(289)
Nursery	214	199	1,107	199	(908)
Neonatal Intensive Care	122	0	404	0	(404)
PERCENTAGE OF OCCUPANCY					
Level I	73.33%	118.72%	66.72%	116.39%	
Heart Center	8.00%	95.78%	57.78%	93.90%	
Monitored Beds	101.11%	79.26%	94.34%	77.71%	
Single Room Maternity/Obstetrics	31.44%	31.26%	31.07%	30.65%	
Med/Surg - Cardiovascular	57.63%	73.33%	46.14%	71.90%	
Med/Surg - Oncology	77.95%	57.95%	71.34%	56.81%	
Med/Surg - Rehab	57.05%	81.15%	51.76%	79.56%	
Med/Surg - Observation Care Unit	0.00%	84.71%	0.00%	83.04%	
Pediatrics	17.22%	28.33%	16.05%	27.78%	
Nursery	43.23%	40.20%	21.93%	19.71%	
Neonatal Intensive Care	36.97%	0.00%	24.00%	0.00%	

	Month o	of Nov	Five mont	Five months to date		
	2021	2022	2020-21	2021-22	Variance	
DELIVERY ROOM						
Total deliveries	145	132	674	617	(57)	
C-Section deliveries	57	38	229	181	(48)	
Percent of C-section deliveries	39.31%	28.79%	33.98%	29.34%	-4.64%	
OPERATING ROOM						
In-Patient Operating Minutes	15,902	18,841	97,490	98,916	1,426	
Out-Patient Operating Minutes	26,884	29,659	126,026	132,968	6,942	
Total	42,786	48,500	223,516	231,884	8,368	
Open Heart Surgeries	9	16	58	68	10	
In-Patient Cases	133	119	702	688	(14)	
Out-Patient Cases	265	298	1,246	1,379	133	
EMERGENCY ROOM						
Immediate Life Saving	35	28	191	134	(57)	
High Risk	467	637	2,231	2,802	571	
More Than One Resource	2,629	3,059	13,142	15,024	1,882	
One Resource	1,542	3,089	8,508	11,413	2,905	
No Resources	83	93	480	464	(16)	
Total	4,756	6,906	24,552	29,837	5,285	

	Month o	f Nov	Five month	ns to date	
	2021	2022	2020-21	2021-22	Variance
CENTRAL SUPPLY					
In-patient requisitions	16,315	15,295	102,118	105,727	3,609
Out-patient requisitions	6,250	6,730	67,967	63,426	-4,541
Emergency room requisitions	1,375	698	11,273	8,349	-4,541 -2,924
Interdepartmental requisitions	7,849	7,115	49,644	44,398	-2,924 -5,246
Total requisitions	31,789	29,838	231,002	221,900	-5,240 -9,102
Total requisitions	31,709	29,030	231,002	221,900	-9,102
LADODATODY					
LABORATORY	40 407	20 724	252 725	244 590	10 146
In-patient procedures	42,107	38,721	253,735	241,589	-12,146
Out-patient procedures	9,286	11,597	76,062	80,263	4,201
Emergency room procedures	9,433	11,145	60,934	76,430	15,496
Total patient procedures	60,826	61,463	390,731	398,282	7,551
BLOOD BANK					
Units processed	318	297	1,996	1,965	-31
ELECTROCARDIOLOGY					
In-patient procedures	1,041	1,068	6,566	6,885	319
Out-patient procedures	349	302	2,706	2,668	-38
Emergency room procedures	1,045	1,148	6,142	7,127	985
Total procedures	2,435	2,518	15,414	16,680	1,266
CATH LAB					
In-patient procedures	64	77	512	607	95
Out-patient procedures	51	71	571	625	54
Emergency room procedures	0	0	1	0	
Total procedures	115	148	1,084	1,232	148
ECHO-CARDIOLOGY					
In-patient studies	298	371	2,033	2,406	373
Out-patient studies	138	156	1,262	1,520	258
Emergency room studies	2	1	16	5	-11
Total studies	438	528	3,311	3,931	620
NEURODIAGNOSTIC					
In-patient procedures	140	165	1,109	1,090	-19
Out-patient procedures	24	27	169	164	-5
Emergency room procedures	0	100	0 1 270	0	0
Total procedures	164	192	1,278	1,254	-24

Month of Nov   2021   2022   2020-21   2021-22   Variance
In-patient procedures
In-patient procedures
In-patient procedures
Out-patient procedures         183         167         1,315         1,153         -162           Emergency room procedures         0
RADIOLOGY
RADIOLOGY   In-patient procedures
In-patient procedures
In-patient procedures
In-patient procedures
Out-patient procedures         416         356         4,323         2,915         -1,408           Emergency room procedures         1,217         1,382         7,939         8,809         870           Total patient procedures         3,287         3,167         21,970         20,434         -1,536           MAGNETIC RESONANCE IMAGING In-patient procedures         105         141         860         890         30           Out-patient procedures         127         77         953         768         -185           Emergency room procedures         14         6         80         49         -31           Total procedures         2,718         3,550         20,910         24,711         3,801           Out-patient procedures         2,696         3,518         20,790         24,527         3,737           Emergency room procedures         3         0         3         8         5           Total procedures         5,417         7,068         41,703         49,246         7,543           NUCLEAR MEDICINE In-patient procedures         12         14         86         94         8           Out-patient procedures         61         78         506         541         35 </td
Emergency room procedures
Total patient procedures         3,287         3,167         21,970         20,434         -1,536           MAGNETIC RESONANCE IMAGING In-patient procedures         105         141         860         890         30           Out-patient procedures         127         77         953         768         -185           Emergency room procedures         14         6         80         49         -31           Total procedures         246         224         1,893         1,707         -186           MAMMOGRAPHY CENTER In-patient procedures         2,718         3,550         20,910         24,711         3,801           Out-patient procedures         2,696         3,518         20,790         24,527         3,737           Emergency room procedures         3         0         3         8         5           Total procedures         5,417         7,068         41,703         49,246         7,543           NUCLEAR MEDICINE In-patient procedures         1         1         4         8         94         8           Out-patient procedures         61         78         506         541         35           Emergency room procedures         1         0         4         4 <td< td=""></td<>
MAGNETIC RESONANCE IMAGING       In-patient procedures       105       141       860       890       30         Out-patient procedures       127       77       953       768       -185         Emergency room procedures       14       6       80       49       -31         Total procedures       246       224       1,893       1,707       -186         MAMMOGRAPHY CENTER       In-patient procedures       2,718       3,550       20,910       24,711       3,801         Out-patient procedures       2,696       3,518       20,790       24,527       3,737         Emergency room procedures       3       0       3       8       5         Total procedures       5,417       7,068       41,703       49,246       7,543         NUCLEAR MEDICINE       In-patient procedures       12       14       86       94       8         Out-patient procedures       61       78       506       541       35         Emergency room procedures       1       0       4       4       0         Total procedures       74       92       596       639       43
In-patient procedures
Out-patient procedures         127         77         953         768         -185           Emergency room procedures         14         6         80         49         -31           Total procedures         246         224         1,893         1,707         -186           MAMMOGRAPHY CENTER         In-patient procedures         2,718         3,550         20,910         24,711         3,801           Out-patient procedures         2,696         3,518         20,790         24,527         3,737           Emergency room procedures         3         0         3         8         5           Total procedures         5,417         7,068         41,703         49,246         7,543           NUCLEAR MEDICINE         1         1         86         94         8           Out-patient procedures         61         78         506         541         35           Emergency room procedures         1         0         4         4         0           Total procedures         74         92         596         639         43
Total procedures
MAMMOGRAPHY CENTER         246         224         1,893         1,707         -186           MAMMOGRAPHY CENTER         In-patient procedures         2,718         3,550         20,910         24,711         3,801           Out-patient procedures         2,696         3,518         20,790         24,527         3,737           Emergency room procedures         3         0         3         8         5           Total procedures         5,417         7,068         41,703         49,246         7,543           NUCLEAR MEDICINE         In-patient procedures         12         14         86         94         8           Out-patient procedures         61         78         506         541         35           Emergency room procedures         1         0         4         4         0           Total procedures         74         92         596         639         43
MAMMOGRAPHY CENTER         In-patient procedures       2,718       3,550       20,910       24,711       3,801         Out-patient procedures       2,696       3,518       20,790       24,527       3,737         Emergency room procedures       3       0       3       8       5         Total procedures       5,417       7,068       41,703       49,246       7,543         NUCLEAR MEDICINE       In-patient procedures       12       14       86       94       8         Out-patient procedures       61       78       506       541       35         Emergency room procedures       1       0       4       4       0         Total procedures       74       92       596       639       43
In-patient procedures   2,718   3,550   20,910   24,711   3,801
In-patient procedures   2,718   3,550   20,910   24,711   3,801
In-patient procedures   2,718   3,550   20,910   24,711   3,801
Out-patient procedures         2,696         3,518         20,790         24,527         3,737           Emergency room procedures         3         0         3         8         5           Total procedures         5,417         7,068         41,703         49,246         7,543           NUCLEAR MEDICINE         In-patient procedures         12         14         86         94         8           Out-patient procedures         61         78         506         541         35           Emergency room procedures         1         0         4         4         0           Total procedures         74         92         596         639         43           PHARMACY
Emergency room procedures         3         0         3         8         5           Total procedures         5,417         7,068         41,703         49,246         7,543           NUCLEAR MEDICINE         In-patient procedures         12         14         86         94         8           Out-patient procedures         61         78         506         541         35           Emergency room procedures         1         0         4         4         0           Total procedures         74         92         596         639         43           PHARMACY
Total procedures         5,417         7,068         41,703         49,246         7,543           NUCLEAR MEDICINE In-patient procedures         12         14         86         94         8           Out-patient procedures         61         78         506         541         35           Emergency room procedures         1         0         4         4         0           Total procedures         74         92         596         639         43           PHARMACY
NUCLEAR MEDICINE         In-patient procedures       12       14       86       94       8         Out-patient procedures       61       78       506       541       35         Emergency room procedures       1       0       4       4       0         Total procedures       74       92       596       639       43
In-patient procedures
In-patient procedures
Out-patient procedures         61         78         506         541         35           Emergency room procedures         1         0         4         4         0           Total procedures         74         92         596         639         43           PHARMACY
Emergency room procedures         1         0         4         4         0           Total procedures         74         92         596         639         43           PHARMACY
Total procedures         74         92         596         639         43           PHARMACY
PHARMACY
In-patient prescriptions 111,491 94,299 636,356 605,331 -31,025
Out-patient prescriptions 10,439 11,319 99,978 104,283 4,305
Emergency room prescriptions 5,342 7,197 36,983 48,996 12,013
Total prescriptions 127,272 112,815 773,317 758,610 -14,707
RESPIRATORY THERAPY
In-patient treatments 29,606 21,738 156,457 131,478 -24,979
Out-patient treatments 143 981 3,391 7,896 4,505
Emergency room treatments 373 194 1,179 1,583 404
Total patient treatments 30,122 22,913 161,027 140,957 -20,070
DUVOJOAL TUEDADV
PHYSICAL THERAPY
In-patient treatments 2,256 2,396 16,109 16,284 175 Out-patient treatments 99 170 1,751 2,108 357
Emergency room treatments 0 0 0 0 0 0
Total treatments 2,355 2,566 17,860 18,392 532
,,,,,,,,,,,,,,,,,,,,,,,,,,,,,,,,,,,,,,,

	Month o	f Nov	Five month	ns to date	
	2021	2022	2020-21	2021-22	Variance
OCCUPATIONAL THERAPY					
In-patient procedures	1,445	1,660	9,403	10,682	1,279
Out-patient procedures	74	99	797	1,086	289
Emergency room procedures	0	0	0	0	0
Total procedures	1,519	1,759	10,200	11,768	1,568
SPEECH THERAPY					
In-patient treatments	348	525	2,682	3,077	395
Out-patient treatments	23	28	171	200	29
Emergency room treatments	0	0	0	0	0
Total treatments	371	553	2,853	3,277	424
CARDIAC REHABILITATION In-patient treatments	0	0	0	0	0
Out-patient treatments	498	401	2,637	4.268	1.631
Emergency room treatments	0	0	2,007	0	-1
Total treatments	498	401	2,638	4,268	1,630
CRITICAL DECISION UNIT					
Observation hours	378	344	1,866	2,252	386
ENDOGODY.					
ENDOSCOPY In-patient procedures	85	78	626	636	10
Out-patient procedures	12	70 29	159	223	64
Emergency room procedures	0	0	0	0	0
Total procedures	97	107	785	859	74
C.T. SCAN	537	596	3,803	4 027	224
In-patient procedures Out-patient procedures	445	281	3,598	4,027 2,517	-1,081
Emergency room procedures	433	552	3,208	4,164	956
Total procedures	1,415	1,429	10,609	10,708	99
DIETARY	4	04.054	446 454	100 100	40.045
Routine patient diets Meals to personnel	17,554 10,345	21,351	113,154	130,102	16,948
Total diets and meals	19,345 36,899	21,421 42,772	144,216 257,370	152,161 282,263	7,945 24,893
. 515. GIOLO GITA HIDAID	50,000	12,112	207,070	202,200	24,000
LAUNDRY AND LINEN					
Total pounds laundered	99,573	100,531	710,088	689,921	-20,167

## Financial Performance Review

### November 2022

**Augustine Lopez Chief Financial Officer** 

### **Consolidated Financial Summary**

### For the Month of November 2022

\$ in Millions	For the Month of November 2022							
					Variance fa	av (unfav)		
	Actual		Budget		\$VAR	%VAR		
Operating Revenue	\$ 64.1	\$	55.5	\$	8.6	15.5%		
Operating Expense	\$ 59.6	\$	54.5	\$	(5.1)	-9.4%		
Income from Operations*	\$ 4.5	\$	1.0	\$	3.5	350.0%		
Operating Margin %	7.0%		1.9%		5.1%	268.42%		
Non Operating Income**	\$ 4.4	\$	1.0	\$	3.4	340.0%		
Net Income	\$ 8.9	\$	2.0	\$	6.9	345.0%		
Net Income Margin %	13.8%		3.7%		10.1%	273.0%		

### Overall favorable financial performance was driven by:

We successfully received payments on older aged accounts receivable totaling \$2.5 million. Had we not received this payment, our income from operations would have been \$2.0 million with an operating margin of 3.2%. Other key drivers included:

- Higher than budgeted patient volume for both in IP and OP, however, payor mix was unfavorable, but an improvement over last month.
- This is coupled with higher utilization of contract labor (\$2.4M) and overtime labor.
- Total gross revenues were over budget by \$29 million (13%):
  - Medicare and Medi-Cal were significantly over budget by \$24 million (35%) while Commercial was over budget by 11%.
  - Inpatient acuity/CMI remains lower than budget
  - Total admissions were 216 admits (26%) above budget, of those 185 (86%) were Medicare/Medi-Cal
- Total net patient revenues were \$8.6 million (16%) above budget driven by:
  - ✓ Increased patient volume
  - ✓ Additionally, OP infusion cases were at 994, 28% above budget
  - ✓ IP and OP surgical cases were above budget by 12% and 14%, respectively
- Increased patient volume and staffing challenges continue to require higher than expected contract labor and overtime utilization.
- Overall Labor Productivity was favorable by 13% (134 FTEs ~ \$1.9 million) due to staffing efficiencies and unfilled budgeted positions.

Non Operating Income was higher than budgeted due to better than expected gains in investment income.

### **Consolidated Financial Summary**

### **Year-to-Date November 2022**

\$ in Millions	FY 2022 YTD November							
				Variance fav (unfav)				
	Actual		Budget	\$VAR		%VAR		
Operating Revenue	\$ 301.3	\$	284.0	\$	17.3	6.1%		
Operating Expense	\$ 289.1	\$	278.0	\$	(11.1)	-4.0%		
Income from Operations*	\$ 12.2	\$	6.0	\$	6.2	103.3%		
Operating Margin %	4.0%		2.1%		1.9%	90.5%		
Non Operating Income**	\$ 4.3	\$	4.9	\$	(0.6)	-12.2%		
Net Income	\$ 16.5	\$	10.9	\$	5.6	51.4%		
Net Income Margin %	5.5%		3.8%		1.7%	44.7%		

# **SVMH Financial Highlights November 2022**

Gross Revenues were <u>Favorable</u>

- Gross Revenues were 14 % favorable to budget
- **IP Gross Revenues** were 13% favorable to budget
- ED Gross Revenues were 20% favorable to budget
- **OP Gross Revenues** were 13% favorable to budget in the following areas:
  - Infusion Therapy
  - Surgery
  - Radiology

- Commercial: 11% above budget
- Medicaid: 25% above budget
- Medicare: 10% above budget

Payor Mix – unfavorable Governmental admissions are up 30% from budget.

**Total Normalized Net Patient** Revenues were **\$55.3M**, which was Favorable to budget by \$9.0M or 20%

### Financial Summary – November 2022

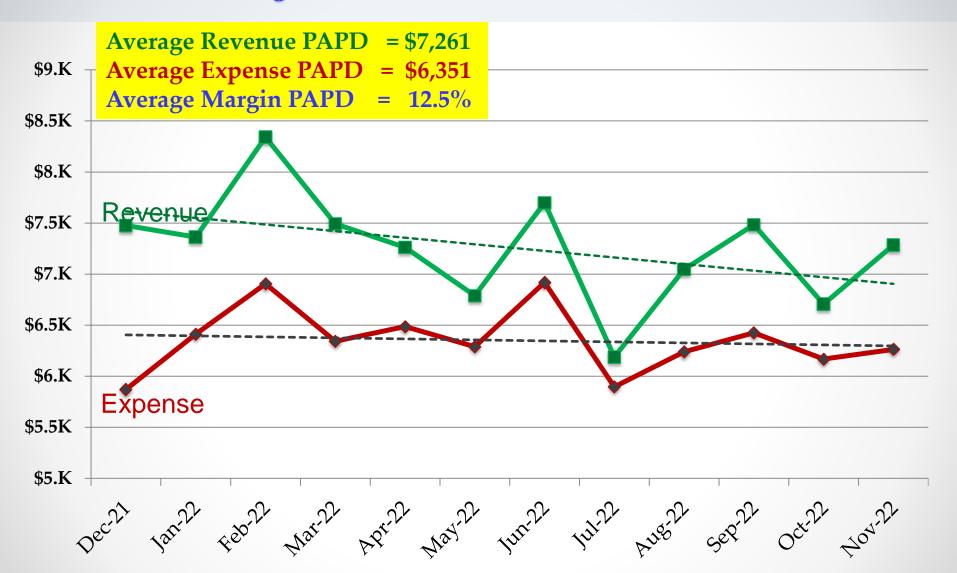


- 1) Higher than expected Inpatient business:
  - Average daily census was at 138, 20% above budget of 115
- 2) Total admissions were 26% (217 admits) above budget
  - ER admissions were 30% above budget (189 admits)
- 3) ER Outpatient visits were above budget by 47% at 5,770, of this Medi-Cal utilization represents 60%
- 4) Inpatient Surgeries were 12% (16 cases) above budget at 152
- 5) Higher than expected Outpatient business:
  - Predominantly in Infusion Therapy, Surgery and Radiology
- 6) Outpatient Surgeries were 14% (34 cases) above budget at 265
- 7) COVID cases were up one case compared to prior month with 19 discharges
- 8) OP Observation cases were below budget by 23% at 127
- 9) Deliveries were 2% (3 deliveries) above budget at 137

10) Medicare Traditional ALOS CMI adjusted was 12% unfavorable at 2.64 days with a Case Mix Index of 1.67



### **SVMH Revenues & Expenses Per Adjusted Patient Day (Normalized)**Rolling 12 Months: December 21 to November 22



### **SVMHS** Key Financial Indicators

	YTD	SVMHS		S&P A+ Rated		YTD	
Statistic	Nov 22	Target	+/-	Hospitals	+/-	Nov-21	+/-
Operating Margin*	4.0%	5.0%		4.0%		6.3%	
Total Margin*	5.4%	6.0%		6.6%		7.4%	
EBITDA Margin**	7.9%	7.4%		13.6%		10.5%	
Days of Cash*	337	305		249		371	
Days of Accounts Payable*	52	45		-		44	
Days of Net Accounts Receivable*	47	45		49		52	
Supply Expense as % NPR	12.8%	14.0%		-		13.3%	
SWB Expense as % NPR	53.2%	53.0%		53.7%		52.4%	
Operating Expense per APD*	6,204	6,739		- / / / /		6,287	

<sup>\*</sup>These metrics have been adjusted for normalizing items

Days of Cash and Accounts Payable metrics have been adjusted to **exclude** accelerated insurance payments (COVID-19 assistance)

<sup>\*\*</sup>Metric based on Operating Income (consistent with industry standard)

<sup>\*\*\*</sup>Metric based on 90 days average net revenue (consistent with industry standard)

# QUESTIONS / COMMENTS

